

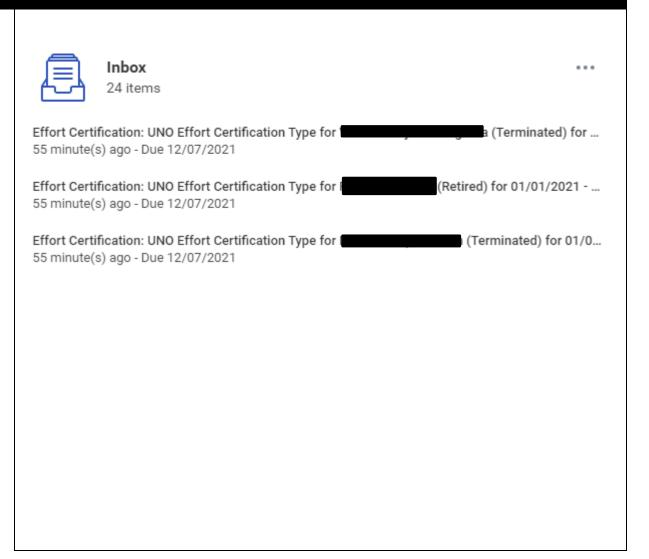
### **Quick Reference Card**

# **Effort Cert: Terminated Manager**

## **Certify Effort: Terminated Manager (No Costing Changes)**

This section will explain how to certify effort for a terminated manager without allocation changes.

- 1. Navigate to Workday
- 2. The effort report for a terminated manager is routed to their <u>manager's</u> inbox for administrative review and approval
- The manager will find and click on the appropriate Effort Certification report item; a new page will display



Office of Research Created: March 2020| Updated: December 2024

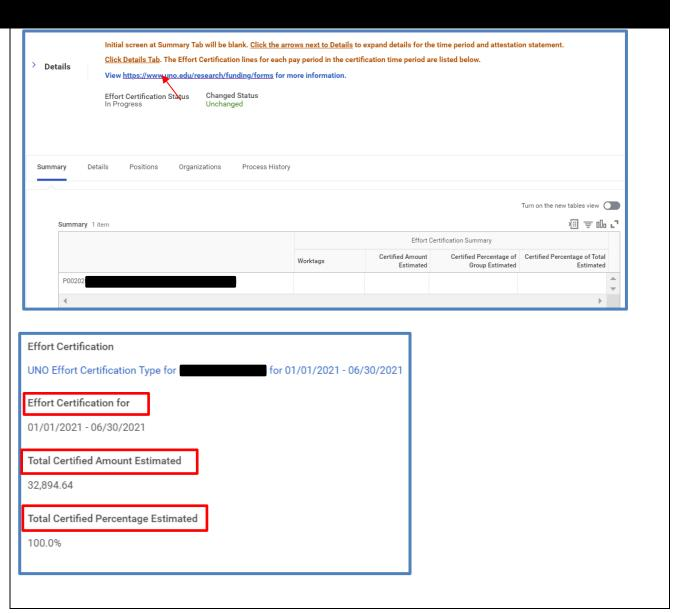


# Review Effort Certification

### **Details** (top of screen)

- 1. Click the arrow next to **Details** to expand the section and view the effort report details
  - a. **Effort Certification for** The effort certification period
  - b. Total Certified Amount Estimated
    The total amount for the certification period
  - c. Effort Certification Status Will be In Progress
  - d. Changed Status Will be Unchanged

NOTE: See Help Text next to Details.

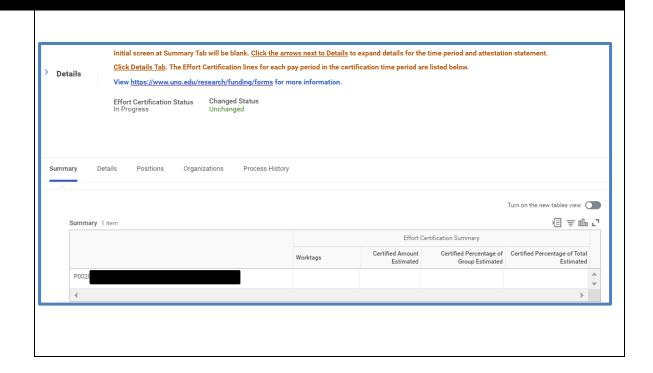


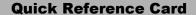


## **Review Effort Certification**

### **Summary**

The **Summary** tab will be blank. See the next page for reviewing effort details.



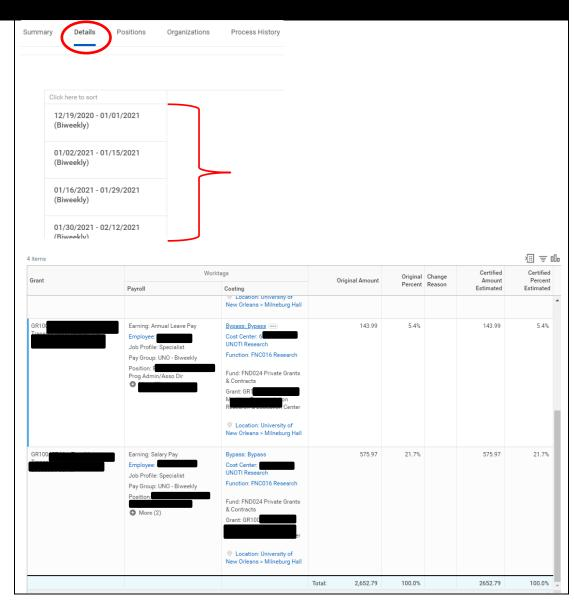






## **Details Tab**

- 1. Click on the **Details** tab and scroll down to view the table
- 2. Click each pay period to view effort period details
  - a. Grant (column)
  - b. Worktags (group of columns)
    - i. Payroll (column)
    - ii. Costing (column)
  - c. Original Amount (column)
  - d. Original Percent (column)
  - e. Change Reason (column)
  - f. Certified Amount Estimated (column)
  - g. Certified Percentage of Period Estimated (column)

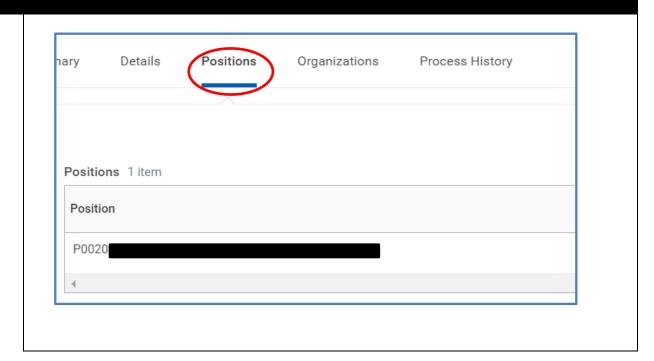






## **Positions Tab**

This tab displays the position number and title for the employee.





# UNIVERSITY of NEW ORLEANS

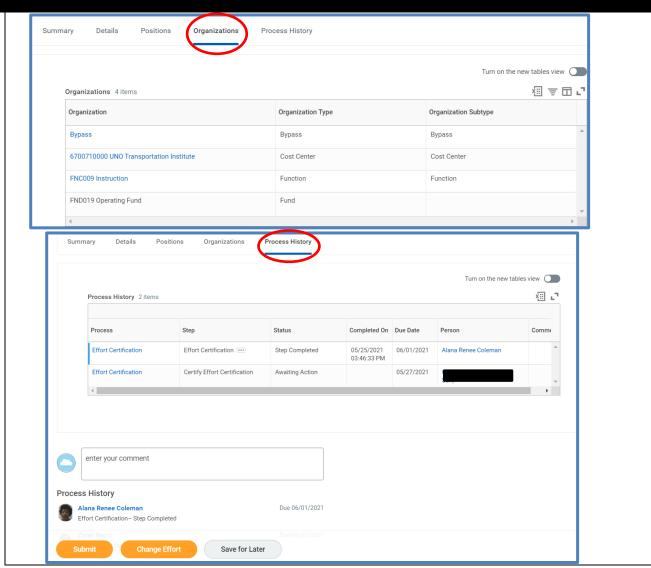
## **Organizations & Process History Tabs**

### **Organizations** (tab)

This tab will display the employee's cost center, function, and fund. These are Worktags used for payroll and costing allocations.

### **Process History** (tab)

This will display the historical processes the report has been through, status, and comments.





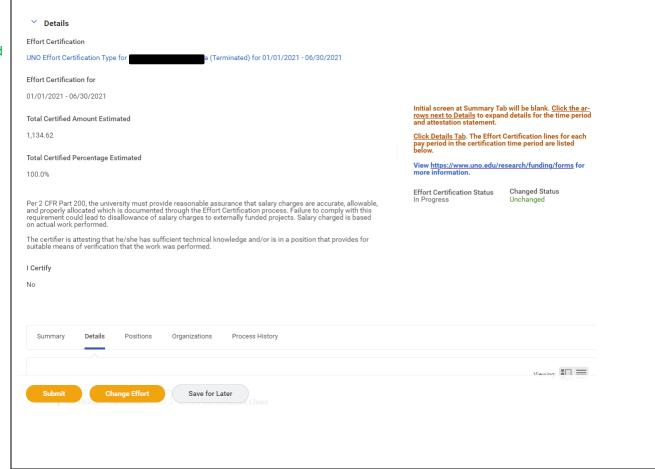
### **Quick Reference Card**

# **Effort Cert: Terminated Manager**

## **Certifying Effort Certification**

# If effort on the Details tab is appropriate and no changes need to be made:

- Changed Status Should be Unchanged
- Click the arrow next to **Details** at the top of the screen to expand selection and read the **2 CFR Part 200** attestation statement certifying salary has been charged according to actual effort
- 3. Click Submit

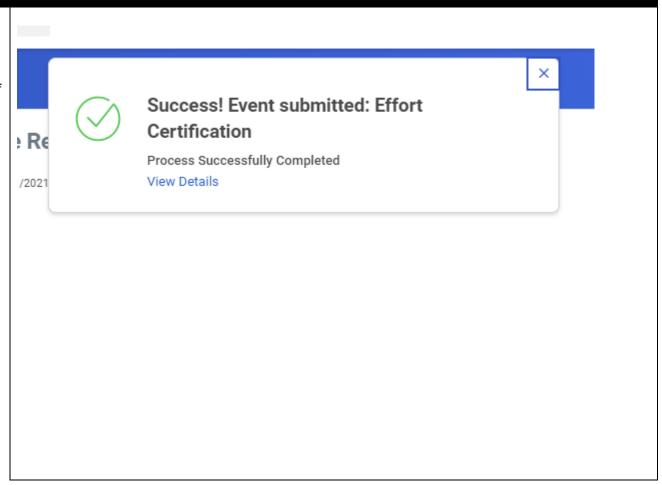




## **Post Submission**

Once submitted, you will receive a pop-up box displaying the effort certification process is completed.

NOTE: A terminated managers' effort report is routed to their manager for review and approval. If effort changes are needed, see QRC Effort Cert: Terminated Manager Costing Changes.





## **CHANGES/UPDATES LIST:**

Date	Pages Changed	Who made changes
12-5-2024	(changed from cost center manager to their manager	Liz Sigler
12-5-2024	8 (changed from cost center manager to their manager	Liz Sigler

Office of Research Created: March 2020| Updated: December 2024