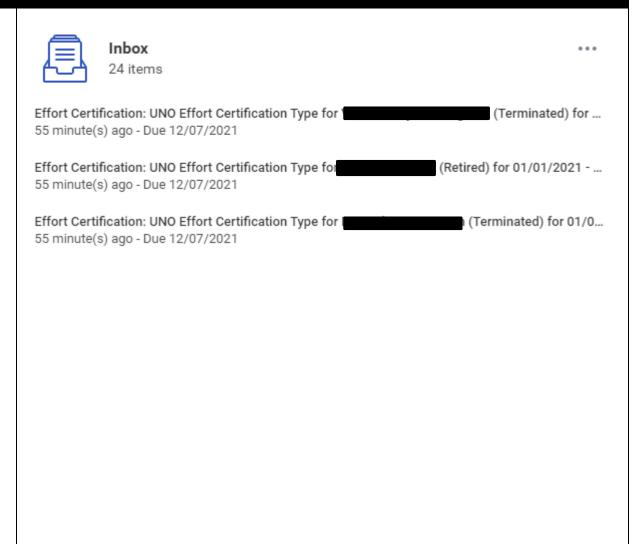
Certify Effort: Terminated Manager (Costing Changes)

This section will explain how to certify effort for a terminated employee with allocation changes.

- 1. Navigate to Workday
- 2. The effort report for a terminated manager is routed to their <u>manager's</u> inbox for administrative review
- Their manager will find and click on the appropriate Effort Certification report item; a new page will display



Office of Research Page 1 of 14

Created: March 2020| Updated: December 2024

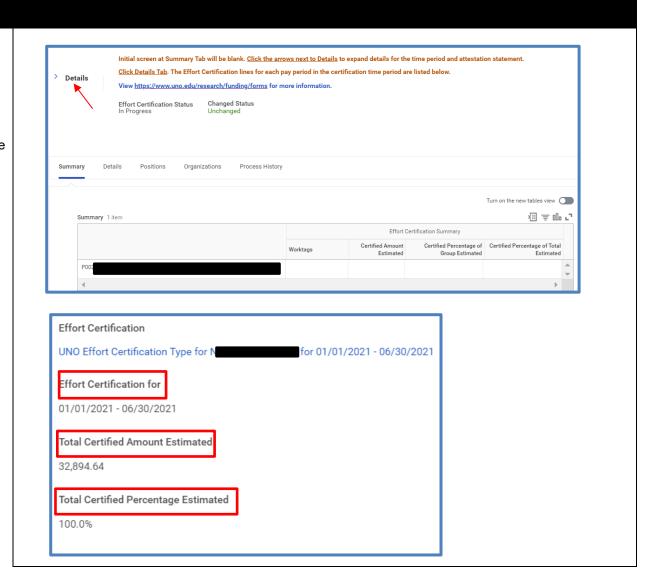


Review Effort Certification

Details (top of screen)

- 1. Click the arrow next to **Details** to expand the section and view the effort report details
 - a. Effort Certification for The effort certification period
 - b. **Total Certified Amount Estimated** The total amount for the certification period
 - c. Effort Certification Status Will be In Progress
 - d. Changed Status Will be Unchanged

NOTE: See Help Text next to Details.



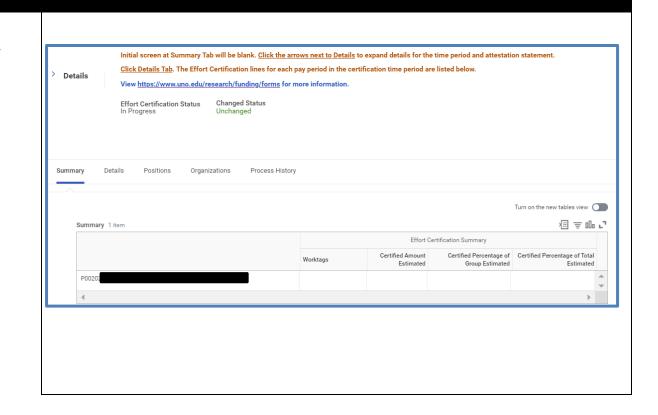


Effort Cert: Term Manager (Costing Changes)

Review Effort Certification

Summary (tab)

The **Summary** tab will be blank. See the next page for reviewing effort details.

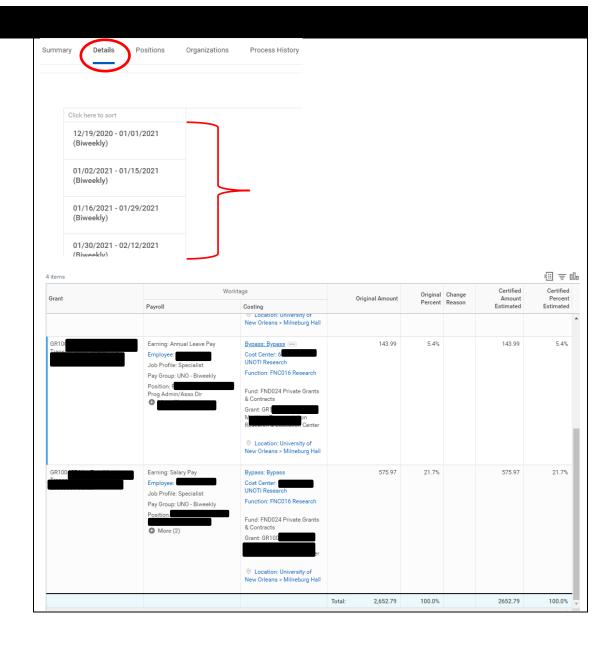


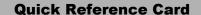




Details Tab

- 1. Click on the **Details** (tab) and scroll down to view the table
- 2. Click each pay period to view effort period details
 - a. Grant (column)
 - b. Worktags (group of columns)
 - i. Payroll (column)
 - ii. Costing (column)
 - c. Original Amount (column)
 - d. Original Percent (column)
 - e. Change Reason (column)
 - f. Certified Amount Estimated (column)
 - g. Certified Percentage of Period Estimated (column)

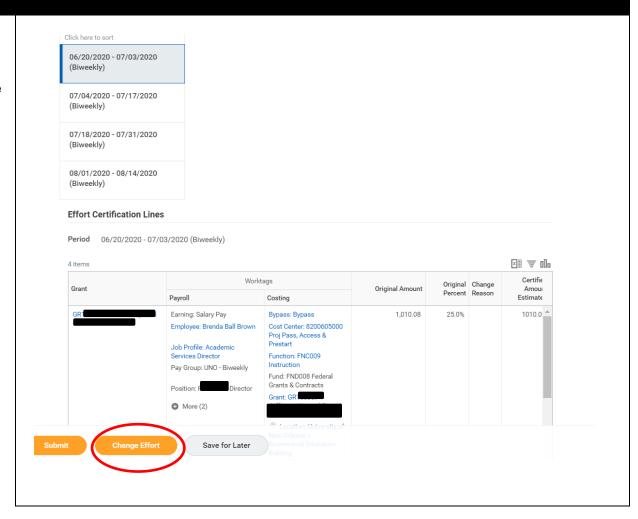






To Change Effort

- If an error or incorrect amount is found when reviewing the effort periods, you will need to change the effort
- 2. To change effort, click **Change Effort** button at the bottom of the screen

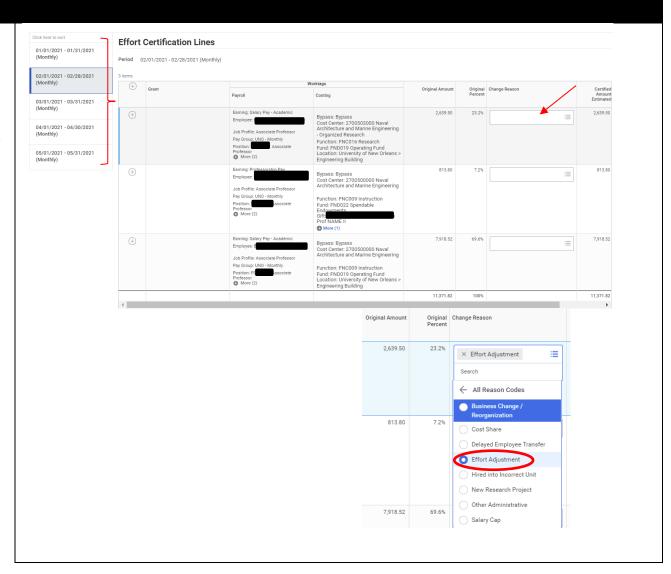




Effort Cert: Term Manager (Costing Changes)

Effort Certification Lines

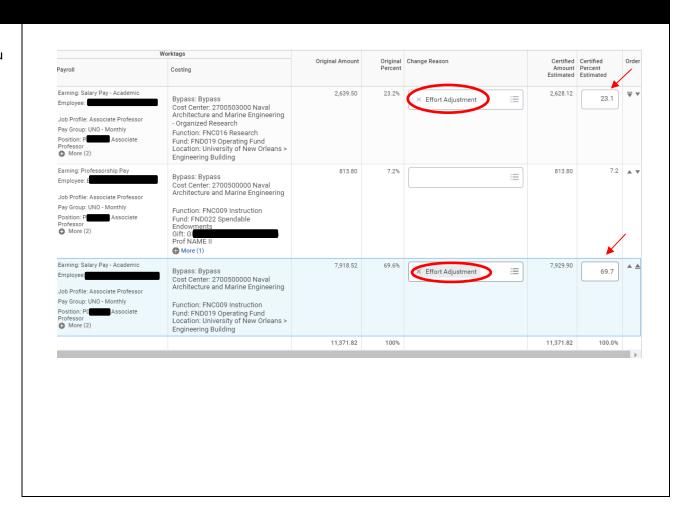
- 1. You will be brought to a new screen.
- 2. Select appropriate pay period to be changed. You will need to do one pay period at a time.
- 3. Select line for effort change
- Change Reason (column) Select Effort Adjustment. The change reason will need to be selected first before being able to make changes to the line.

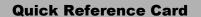




Effort Certification Lines

Certified Percent Estimated (column) –
 Scroll right, to enter correct percentage. You
 will need to do this for each line an effort
 change is needed.



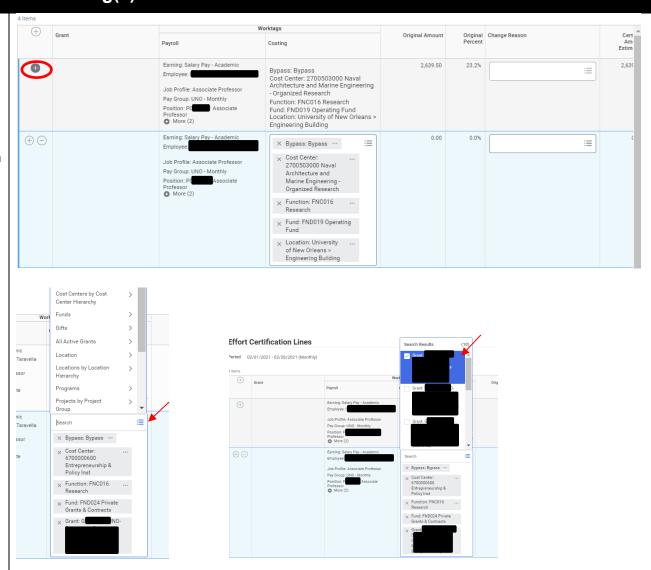


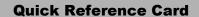


Effort Certification Lines/Adding new Worktag(s)

To add a new worktag:

- Click the (+) for the line(s) to be updated. This
 is so all Worktags Payroll/Costing can be
 transferred to the new line or row. The new
 line will have an amount of 0 for the **Original Amount** (column)
- 2. Worktags (column)
 - a. Costing (column) Click 3 lines in right corner of field. Worktags selection will display.
 - b. Select **Worktag** by type or you may enter the name of the Worktag to be added (i.e., GRXXXXXX, Cost Center, Gift, etc.)





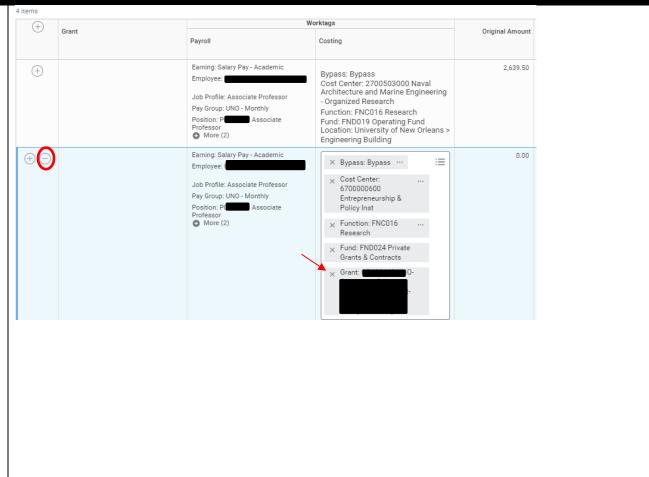




Effort Certification Lines/Remove Line or Worktag(s)

To remove line or Worktag:

- 1. Click (-) to remove a line or row
- To remove Worktag(s), i.e. Grant, click on the X next to the item to be removed





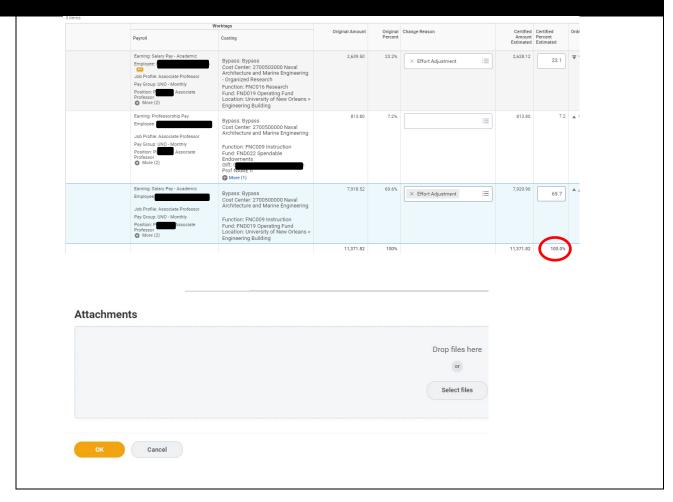
Effort Cert: Term Manager (Costing Changes)

Effort Certification Lines

Once you have made the allocation/costing changes for each pay period, if applicable, make sure the total certified percentage is 100% for all periods.

Attachments – You may upload any supporting documentation for effort changes

Click **OK**





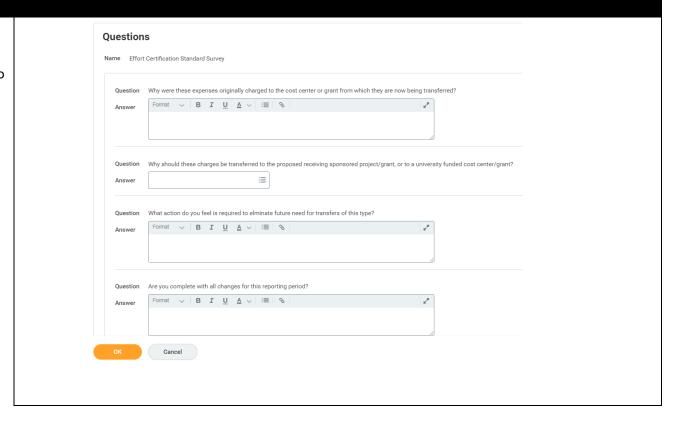
Effort Certification Survey

UNIVERSITY of NEW ORLEANS

When an effort change is submitted, the **Effort Certification Standard Survey** is required.

Please fill out all questions. You will not be able to proceed without entering all survey answers.

Click **OK**





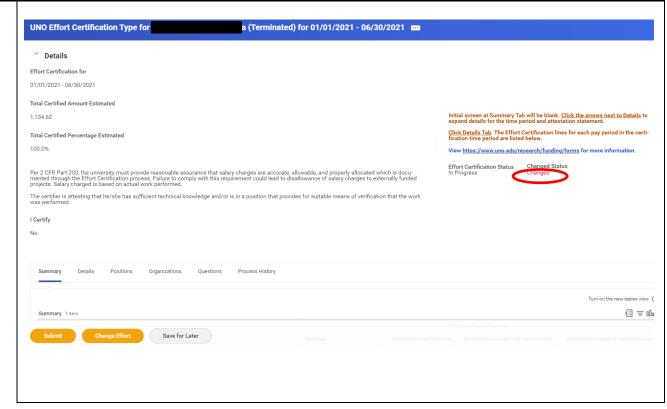
Effort Cert: Term Manager (Costing Changes)

Effort Certification Submission

You will be brought back to the **Summary** (tab) screen

The Changed Status will now be Changed

- Click the arrow next to **Details** at the top of the screen to expand selection and read the **2 CFR Part 200** attestation statement certifying salary has been charged according to actual effort
- 2. Click Submit





Post Submission

Once submitted, you will receive a pop-up box displaying the next step in the effort certification process.

NOTES: When changes are made on a grant, the report will route to the grant manager, grant accountant, manager, and then to the payroll partner to process the effort changes.

 If the terminated manager is also grant manager for a grant where effort is changed, this step will be bypassed.



Success! Event submitted: Effort Certification

Up next: Approval by Grant Manager
View Details



CHANGES/UPDATES LIST:

UNIVERSITY of NEW ORLEANS

Date	Pages Changed	Who made changes
12-5-2024	1 (changed cost center mngr to manager)	Liz Sigler
12-5-2024	13 (changed cost center mngr to manager)	Liz Sigler